

Cambridge International Examinations

Cambridge International General Certificate of Secondary Education

IGOOL			
CANDIDATE NAME			
CENTRE NUMBER		CANDIDATE NUMBER	
MATHEMATICS			0580/31
Paper 3 (Core)			May/June 2016
			2 hours
Candidates answer on	the Question Paper.		
Additional Materials:	Electronic calculator Tracing paper (optional)	Geometrical instruments	

READ THESE INSTRUCTIONS FIRST

Write your Centre number, candidate number and name on all the work you hand in.

Write in dark blue or black pen.

You may use an HB pencil for any diagrams or graphs.

Do not use staples, paper clips, glue or correction fluid.

DO NOT WRITE IN ANY BARCODES.

Answer all questions.

If working is needed for any question it must be shown below that question.

Electronic calculators should be used.

If the degree of accuracy is not specified in the question, and if the answer is not exact, give the answer to three significant figures. Give answers in degrees to one decimal place.

For π , use either your calculator value or 3.142.

At the end of the examination, fasten all your work securely together.

The number of marks is given in brackets [] at the end of each question or part question.

The total of the marks for this paper is 104.

The syllabus is approved for use in England, Wales and Northern Ireland as a Cambridge International Level 1/Level 2 Certificate.

This document consists of **15** printed pages and **1** blank page.



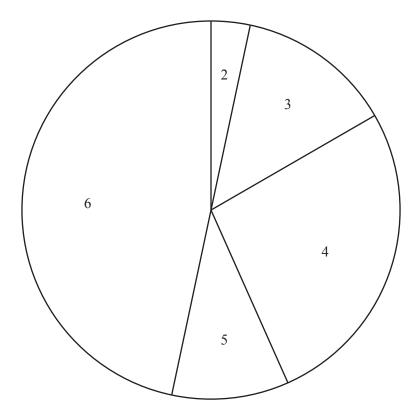
[Turn over

Joe	l spin	s a fair five-si	ded spinner num	bered 2	2, 3, 4, 5	and 6.			
(a)	Wri	te down the pr	robability that th	e spinn	er lands	on			
	(i)	an odd numb	per,						
									F13
	(**)		1						 [1]
	(ii)	a prime num	ber,						
									 [1]
	(iii)	the number 7	7.						
									F13
								•••••	 [1]
(b)	Her	e are the resul	ts of his first 20	spins.					
			Number	2	3	4	5	6	
			Frequency	3	2	6	4	5	
	(i)	Write down	the mode.						
									 [1]
	(ii)	Calculate the	e mean.						
									 [3]
	(iii)	Joel wants to	draw a pie cha	rt to sho	w the re	esults in	the tabl	e.	
		(a) Show the	hat the sector an	gle for t	the num	ber 2 is	54°.		
									[1]
		(b) Find the	e sector angle fo	r the nu	ımber 6.				
									 [2]

© UCLES 2016 0580/31/M/J/16

1

(c) Joel asks 30 students to guess the number that the spinner will next land on. The results are shown in this pie chart.



(i)	The sector angle for the number 6 is 1689	٥.

How many students guessed the number 6?

(ii) Find the percentage of the students who guessed a number less than 5.

.....% [3]

(iii) Joel spins the spinner. 10% of the 30 students guessed correctly.

Which number did the spinner land on?

.....[2]

2	(a)	3	6	19	20	24	27	30	32	35	36	48	49	51	
		Fro	m this	list of r	numbers	s write o	down								
		(i)	a fac	tor of 1	5,										
		(ii)	a mu	ltiple o	f 18,						••••				[1]
															[1]
		(iii)	an oc	ld squa	re numl	oer,									F1.7
		(iv)	a cub	e numb	oer.										[1]
															[1]
	(b)	Wri	te as a	percen	tage.										
		(i)	0.43												
		(ii)	$\frac{1}{2}$												% [1]
															% [1]
	(c)	Wri	te $\frac{28}{42}$	in its lo	west te	rms.									
															[1]
	(d)	(i)	Write	e 45 as	a produ	ct of its	prime	factors.							
		(ii)	Find	the hig	hest coi	nmon f	actor (H	HCF) of	45 and	105.					[2]
		` /		δ	-			,							
															[2]

0580/31/M/J/16

© UCLES 2016

Pau	and Mary go on a 14 night cruise in the Mediterranean.		
(a)	The price of the cruise is \$237 per person per night. A tax of 6% is added to this price.		
	Find the total amount Paul and Mary pay for this cruise.		
		\$[[3]
(b)	At a port Mary buys 2 bottles of sun cream. Each bottle costs \$7.89.		
	Work out the change she receives from \$20.		
		\$	[2]
(c)	Paul and Mary leave the ship at 0923 to tour Pisa. The tour lasts for $6\frac{3}{4}$ hours.		
	Find the time when the tour finishes.		
		,	[2]
			[2]
(d)	The ship leaves at 1840 to sail to the next port. It sails 270 km at an average speed of 32.4 km/h.		
	Find the time when the ship arrives.		
			[3]
			[-]
(e)	There are 1800 passengers on the ship. They are in the ratio males: females = 5:4.		
	Work out the number of male passengers.		

0580/31/M/J/16

.....[2]

[Turn over

© UCLES 2016

3

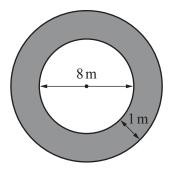
4 (a) The table shows the temperature at noon each day for one week in a city.

Monday	Tuesday	Wednesday	Thursday	Friday	Saturday	Sunday
5°C	2°C	−3 °C	−1°C	0°C	1°C	−2°C

	(i)	Which day had the lowest noon temperature?	
	(ii)	Find the difference between the noon temperatures on Tuesday and Wednesday.	[1]
	(iii)	Write these seven temperatures in order, starting with the lowest.	°C [1]
	(iv)	lowest On Sunday the noon temperature was -2 °C. The next day the noon temperature fell by 4 °C.	[1]
		Find the noon temperature on the next day.	
			°C [1]
(b)	The	ne number of houses in the city is 1935364.	
	Wri	rite this number correct to the nearest million.	
			[1]
(c)	The	the height, h metres, of a tower in the city is 120 m, correct to the nearest 10 m.	
	Con	omplete this statement about the value of h .	

..... [2]

(d) The diagram shows the cross section of a circular tunnel in the city.

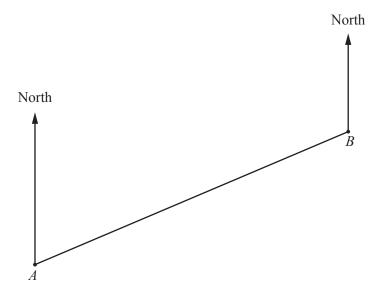


NOT TO SCALE

Calculate the shaded area.

																			m	2	Γ	4	

5 **(a)** The scale drawing shows port *A* and port *B*. The scale is 1 centimetre represents 15 kilometres.



Scale: 1 cm to 15 km

A ship sails from port *A* to port *B*.

(i) Measure the bearing of port B from port A.

.....[1]

(ii) Find the actual distance from port A to port B.

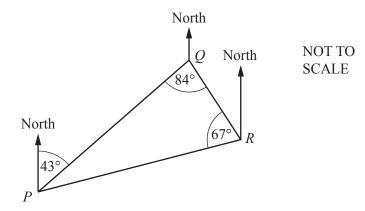
.....km [2]

(iii) The ship then sails from port B to port C. Port C is 90 km from port B on a bearing of 146°.

On the scale drawing mark the position of port C.

[2]

(b) Another ship sails from port *P* to port *Q*. It then sails from port *Q* to port *R* before returning to port *P*.

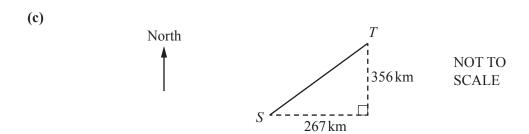


(i) Find angle RPQ.

Amala DDO -	Г13	ı
Angle $RPQ =$	 11	ı

(ii) Find the bearing of port P from port R.

.....[2]



Port *T* is 267 km east and 356 km north of port *S*.

Calculate the distance ST.

$$ST = \dots km [2]$$

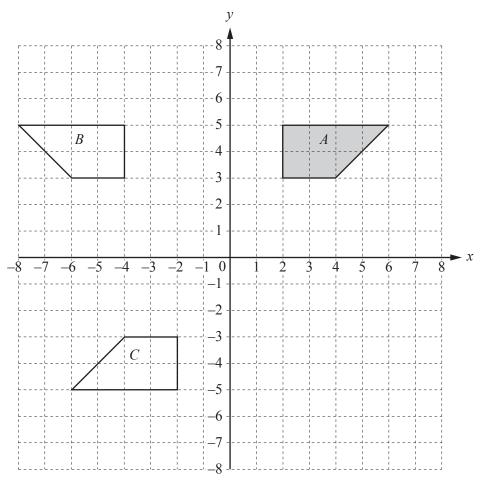
(a)	Solv	ve these equations.
	(i)	x + 7 = 15
		x = [1]
	(ii)	5(3x+8) = 10
		$x = \dots [3]$
(b)	A cl	lub is arranging transport for its members.
	Spe	zedy Coaches charge \$625 plus \$15 per member.
	The	total cost, in dollars, for x members is given by the expression $15x + 625$.
	(i)	Sporty Coaches charge \$117 plus \$19 per member.
		Write an expression for the total cost, in dollars, for <i>x</i> members.
		[2]
	(ii)	The total cost is the same for both Speedy Coaches and Sporty Coaches.
		Write down an equation and solve it to find x .

x = [3]

© UCLES 2016 0580/31/M/J/16

6

7



- (a) On the grid, draw the image of shape A after a translation by the vector $\begin{pmatrix} -2 \\ -6 \end{pmatrix}$. [2]
- (b) (i) On the grid, draw the image of shape A after an enlargement, scale factor 2, centre (4, 4). [2]
 - (ii) Write down the scale factor of the enlargement that maps the image in **part** (b)(i) back onto shape A.

......[1]

(c) Describe fully the **single** transformation that maps shape A onto shape B.

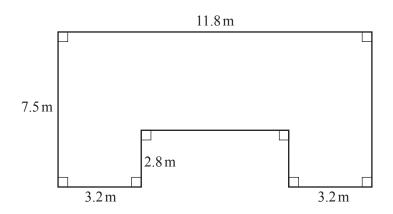
......[2]

(d) Describe fully the **single** transformation that maps shape A onto shape C.

[3

8 Jared is building a house.

(a)



NOT TO SCALE

The diagram shows the plan of the floor of the house.

(i) Find the area of the floor.

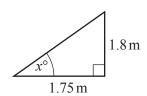
m ²	[3]
----------------	-----

(ii) For every square metre of floor area, it costs \$2175 to build the house.

Calculate the cost of building the house. Give your answer correct to 3 significant figures.

\$..... [2]

(b)



NOT TO SCALE

The diagram shows a section of the roof.

Using trigonometry, calculate the value of x.

x = [2]

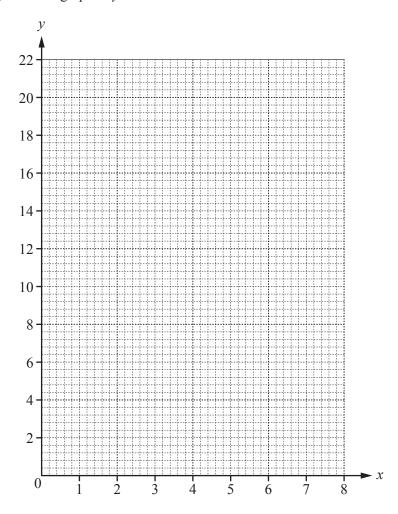
(c)	Jared invests \$50 000 for three years at a rate of 2% per year cor	mpound interest.
()	Calculate the total amount Jared receives at the end of the three	
	Carculate the total amount sured receives at the end of the time	yours.
		\$[3]
(d)	Jared also built an apartment for \$180 000. He sells it for \$198 000.	
	Calculate the percentage profit that he makes.	
		% [3]

9 (a) Complete the table of values for $y = 8 + 7x - x^2$.

х	0	1	2	3	4	5	6	7	8
у	8		18			18		8	

[3]

(b) On the grid, draw the graph of $y = 8 + 7x - x^2$ for $0 \le x \le 8$.



[4]

(c)	Write down	the	co-ordinates	of the	highest	point	of the	curve.
-----	------------	-----	--------------	--------	---------	-------	--------	--------

	1																										`		г	1	1
(•		•	•	•	•	•	•	•	•	•	•	,			•	•	•	•	•	•	•	•	•	•	J)	L	1	l

(d) (i) On the grid, draw the line
$$y = 16$$
.

[1]

(ii) Use your line to solve the equation
$$8 + 7x - x^2 = 16$$
.

$$x =$$
 or $x =$ [2]

BLANK PAGE

Permission to reproduce items where third-party owned material protected by copyright is included has been sought and cleared where possible. Every reasonable effort has been made by the publisher (UCLES) to trace copyright holders, but if any items requiring clearance have unwittingly been included, the publisher will be pleased to make amends at the earliest possible opportunity.

To avoid the issue of disclosure of answer-related information to candidates, all copyright acknowledgements are reproduced online in the Cambridge International Examinations Copyright Acknowledgements Booklet. This is produced for each series of examinations and is freely available to download at www.cie.org.uk after the live examination series.

Cambridge International Examinations is part of the Cambridge Assessment Group. Cambridge Assessment is the brand name of University of Cambridge Local Examinations Syndicate (UCLES), which is itself a department of the University of Cambridge.